

SURFACE AND CONTOUR TESTING WITH THE NEW MARSURF FAMILY

- Short measuring times thanks to high axis speeds
- Simple, fast mounting and changeover thanks to innovative clamping system
- Wide range of probes for virtually any measuring task



This is what we mean by **EXACTLY**.


Roughness, contour – or both!

Instruments from the MarSurf CD, MarSurf GD and MarSurf VD series are optimized to speed up measuring processes and simplify handling. Enjoy maximum flexibility and maximum reliability with improved precision.

All machines in the MarSurf family run on a common platform. This has been completely overhauled to meet the exact requirements of modern-day quality assurance – for success in measuring rooms and production alike.

The probe system and probe arm determine which measuring task the measuring system is used for – depending on your individual needs.





One platform, many advantages:

- Short measuring times thanks to high axis speeds and automated measuring sequences
- Simple, fast mounting and changeover thanks to innovative clamping system
- Magnetic mount for changing the probe arm quickly without the need for tools
- Wide range of probes for virtually any measuring task
- Spacious support plate and large measuring range: ideal for measuring large workpieces

Systems at a glance

	Best performance and precise results in every sprint	4
	Maximum flexibility for improved efficiency	6
	The right probe arm for every measuring task	8



MarSurf CD 140 / MarSurf CD 280

Contour measurement and roughness measurement from Rz 2 μm

10



MarSurf GD 140 / MarSurf GD 280

Roughness and waviness measurement

12



MarSurf VD 140 / MarSurf VD 280

Combined roughness and contour measurement

14



Measuring and evaluation software

Accessories: Calibration masters, clamps etc.

17


16

Mahr

The new MarSurf product family

Best performance and precise results in every sprint

With their extremely fast CNC axes and a highly dynamic probe system, machines from the MarSurf CD, MarSurf GD and MarSurf VD series break all speed records. Even when it comes to handling, the instruments are optimized to save your valuable time.



PERSONAL BEST!

Contour and surface measurement has never been as speedy as now. Our MarSurf CD 140 leads the way:

Quick axes

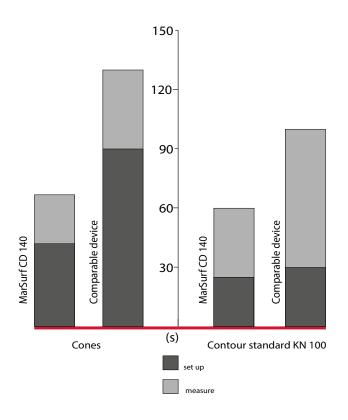
Z-axes with full CNC-capability and high-speed X-axes enable **positioning speeds of up to 50 mm/s in Z-direction and up to 200 mm/s in X-direction**. This means that the MarSurf instruments are particularly fast at getting to the start point of any measurement.

> 40%

time saving when analyzing a real workpiece

> 65%

time saving when testing a contour standard



Ground-to-ground time of the new MarSurf CD 140 compared to a similar device.

Short measuring times

The highly-dynamic probe system finds the perfect balance between rigidity and dynamics. Which means you benefit from maximum accuracy at high measuring speeds of up to 10 mm/s.

Mahr

The new MarSurf product family

Maximum flexibility for improved efficiency

Instruments from the MarSurf CD, MarSurf GD and MarSurf VD series impressively show how flexible measuring technology can be. The secret here lies in the large measuring range and the innovative clamping system. Furthermore, the wide range of useful accessories make the system highly versatile. The result: one system can handle many measuring tasks and increase the efficiency of your work.

Double the measuring volume

Both the support plate and the **large measuring range** of the probe arm from 70 mm in the standard version (and up to 100 mm with the special probe arm) make MarSurf instruments a wonder of size. On just one measuring station you can test a much wider range of workpieces than ever before.

Precious helpers


Plug-in guide stops and a wide range of standardized clamping devices as well as workpiece holders enable flexible positioning of your testpiece. You save time preparing for the next measurement and reduce the cost of accessories.


Plenty of space

At 390 mm x 450 mm the support plate is much bigger than other solutions available on the market. It offers **enough space to hold large workpieces of up to 90 kg.** The flexible and reproducible positioning even includes off-center if required.

Standard as the basis for flexibility

The innovative workpiece clamping system of MarSurf instruments uses a support plate with a 50 mm bore dimension. **This standard means that existing workpiece holders** (e.g. Witte) can be used and also serves as the basis for flexible positioning of the **workpieces**.






Plug-in guide stops with parallel vise – for securing workpieces at right angles to the measuring axis



Jaw chuck – e.g. for holding hip joints



Maprox precision clamp and prism blocks for quick securing of rotationally symmetrical workpieces



Greater reliability: user-guided calibration process with 2-sphere calibration standard

The right probe arm for every measuring task

A wide range of probes makes the instruments from the MarSurf CD, MarSurf GD and MarSurf VD series suitable for almost any measuring task. **Select the probe arm best suited to your requirements – for excellent and precise measuring results**.

Switch from one probe arm to another with just a few hand movements.

Variable tracing forces

The contacting force of the contour probe system can also be individually tailored to the relevant measuring task. The extremely low measuring force from 4mN means that particularly "delicate" probe arms can be used, for example for small holes. Tip: The C11 contour measuring system can also be used to measure roughness.

Automatic probe arm detection

All of the new CPG probes for contour measurement **come equipped with an integrated chip, which enables automatic detection**. This prevents measurement errors.

Attractive

The magnetic mount of all probe arms means that the probe arm can be quickly converted for a new measuring task – without the need for any tools. Your measuring station is ready for action with just a few hand movements.



Contour probe arm with double stylus



Contour probe arm for holes from 3 mm in diameter



Contour probe arm for roughness measurement

Specialists for special tasks

Even unusual and challenging measuring tasks are no problem – with the right probe arm. The best example here is extra long probe arms (up to 490 mm in length), which can even handle measuring tasks with a large measuring stroke. Particularly slim versions also reach small holes – from 2 mm diameter for contour measurement and from 0.8 mm for roughness measurement.

Proven benefits

Mahr's tried and tested BFW 250 probe arm system is used for roughness measurements. It allows you to benefit from a wide selection of probes, many years of expertise and precise measuring results.

Roughness probe system BFW 250 with BFW probe arms

- Fast and simple probe arm switchover with magnetic mount – no recalibration required
- Easy switch from standard to perpendicular measurement without a tool or adapter
- Proven quality for reliable, precise measuring results

C11 contour probe system with CPG probe arms

- Quickly change the probe system without tools thanks to a magnetic mount – no recalibration required
- Automatic probe arm detection prevents measurement errors and speeds up measuring sequences
- The new probe arm system combines robustness and dynamics – for precise measuring results even in harsh manufacturing environments
- Special probe for more demanding measuring tasks

 for example with 490 mm length for a measuring stroke up to 100 mm
- Measurement of double contours e.g. for determining diameters
- One-off, automatic calibration of probe arms



Contour probe arm for 100 mm measuring range or for deep holes Roughness probe arm for holes from 0.8 mm diameter measurement

You can find more information about the probe arms in our probe arm catalogs



Contour measurement: unprecedented precision and speed

Measuring stations from the MarSurf CD series set new standards when it comes to contour testing. Shorter measuring times, flexible applications and easy handling mean greater efficiency for your quality assurance.

The new probe system combines robustness and precision. The variable contacting force even allows you to measure roughness from Rz 2 µm with the MarSurf CD. The low workpiece height and the integrated TY-adjustment also ensure a stable footing. Measuring stations from the MarSurf CD series therefore deliver reliable and precise results, even when used close to production. The low contacting error of 0.75 µm allows for minimal production tolerances.

Speedy measurements and changeover

- Short measuring times thanks to high positioning and measuring speeds
- Z-axis with full CNC-capability for automated operation
- Quickly change the probe system without tools thanks to a magnetic mount – no recalibration required
- Automatic probe arm detection speeds up measuring sequences and prevents measurement errors
- Optional: Control of TY-axis with CNC-drive for automatic operation

Flexible and versatile

- Workpiece support plate can hold even large workpieces
- Large measuring range for versatility 70 mm as standard, maximum 100 mm by using extra long probe arms
- Maximum handling flexibility thanks to support plate with 50 mm bore dimension and plug-in guide stops
- Wide range of probe arms and accessories
- Roughness measurement from Rz 2 µm possible

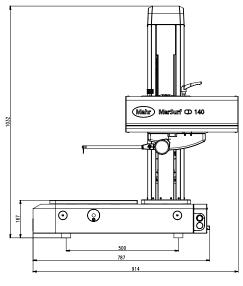


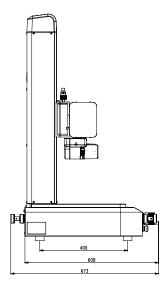
Technical data

	MarSurf CD 280	MarSurf CD 140
Probe arm length	210 mm; 350 mm; 490 mm	210 mm; 350 mm; 490 mm
Traversing length (in X)	up to 280 mm	up to 140 mm
Positioning speed	0.02 - 200 mm/s (in X)	0.02 - 200 mm/s (in X)
Measuring speed	0.02 - 10 mm/s	0.02 - 10 mm/s
Resolution	max. 6 nm (with 210 mm probe arm)	max. 6 nm (with 210 mm probe arm)
Guide deviation	0.35 μm / 60 mm 0.4 μm / 140 mm 0.75 μm / 280 mm	0.35 μm / 60 mm 0.4 μm / 140 mm
Measuring range mm	70 mm (in Z with 350 mm probe arm) max. 100 mm (with 490 mm probe arm)	70 mm (in Z with 350 mm probe arm) max. 100 mm (with 490 mm probe arm)
Contacting error / radius form deviation	0.75 μm	0.75 μm

Different machine models

Machine	ID no.	X-axis 140 mm	X-axis 280 mm	Z-axis 350 mm	Z-axis 600 mm	Angle adjust- ment
MarSurf CD 140 BG 11	6269000	Х		Х		
MarSurf CD 140 BG 12	6269001	X		X		X
MarSurf CD 140 BG 21	6269002	Х			Х	
MarSurf CD 140 BG 22	6269003	X			X	X
MarSurf CD 280 BG 11	6269004		Х	X		
MarSurf CD 280 BG 12	6269005		X	X		Х
MarSurf CD 280 BG 21	6269006		Х		Х	
MarSurf CD 280 BG 22	6269007		Х		X	X





MarSurf CD 140 BG 22

Roughness and waviness: measuring results in record time

The MarSurf GD series includes the powerful, new reference measuring stations you can trust for roughness and waviness testing. The instruments boast short measuring times, superb flexibility and maximum safety for machine, workpiece and user alike. Measuring stations from the MarSurf GD series deliver reliable and precise results, even when used close to production.

Advantages

- Very short measuring times thanks to high positioning and measuring speeds (up to 200 mm/s in X and 50 mm/s in Z)
- Z-axis with full CNC-capability for automated operation
- Contact and zeroing across Z-axis in Z+ and Z-
- Quickly change the probe arm without tools thanks to magnetic mount
- Easily switch from standard to perpendicular measurement without a tool or adapter - even for upside down measurements
- 390 mm x 430 mm support plate can hold even large workpieces
- Maximum flexibility in handling thanks to support plate with 50 mm bore dimension and plug-in guide stops
- Proven quality and wide range of probe arms from the BFW-250 probe system
- Extensive accessories for maximum versatility



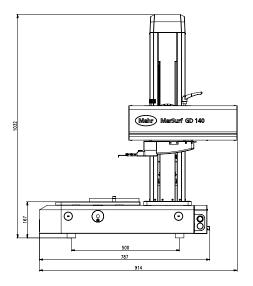
Mahr MarSurf GD 140

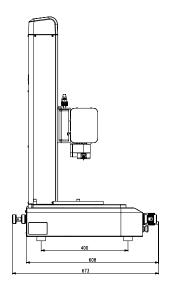
Technical data

	MarSurf GD 280	MarSurf GD 140
Probe arm length	45 mm (x 1) 67.5 mm (x 1.5) 90 mm (x 2) 112.5 mm (x 2.5) 135 mm (x 3)	45 mm (x 1) 67.5 mm (x 1.5) 90 mm (x 2) 112.5 mm (x 2.5) 135 mm (x 3)
Traversing length (in X)	up to 280 mm	up to 140 mm
Positioning speed	0.02 - 200 mm/s (in X)	0.02 - 200 mm/s (in X)
Measuring speed Resolution	Up to 10 mm/s Measuring range 1: 2 nm Measuring range 2: 0.2 nm	Up to 10 mm/s Measuring range 1: 2 nm Measuring range 2: 0.2 nm
Guide deviation	0.2 μm / 60 mm 0.4 μm / 140 mm 0.75 μm / 280 mm	0.2 μm / 60 mm 0.4 μm / 140 mm
Measuring range mm	500 μm (±250 μm) for 45 mm probe arm length 1500 μm (±750 μm) for 135 mm probe arm length	500 μm (±250 μm) for 45 mm probe arm length 1500 μm (±750 μm) for 135 mm probe arm length

Different machine models

Machine	ID no.	X-axis 140 mm	X-axis 280 mm	Z-axis 350 mm	Z-axis 600 mm	Angle adjust- ment
MarSurf GD 140 BG 12	6269010	Х		Х		Х
MarSurf GD 140 BG 22	6269011	X			X	Х
MarSurf GD 280 BG 12	6269012		Х	Х		Х
MarSurf GD 280 BG 22	6269013		X		X	X






MarSurf GD 140 BG 12

Combined contour and roughness measurement: the professional allrounder

Measuring stations from the MarSurf VD series combine contour and roughness measurements in one system. Perfect for those who want to perform a wide range of measuring tasks on one system to keep purchase costs to a minimum. The inserted probe system determines which measuring task the instrument is used for. Shorter measuring times, flexible applications and easy handling of the instruments also mean greater efficiency for your quality assurance.



Advantages

- Short measuring times thanks to high positioning and measuring speeds
- Z-axis with full CNC-capability for automated operation
- Probe system can be changed directly during operation to reduce changeover times
- Large workpiece support plate, bore dimension can hold even large workpieces
- Maximum handling flexibility thanks to support plate with 50 mm bore dimension and plug-in guide stops
- Low workpiece height and integrated TY-adjustment ensure a stable footing
- Extensive accessories for maximum versatility
- Upside-down measurements possible
- Quickly ready to operate and high operational reliability thanks to probe system with digital interface



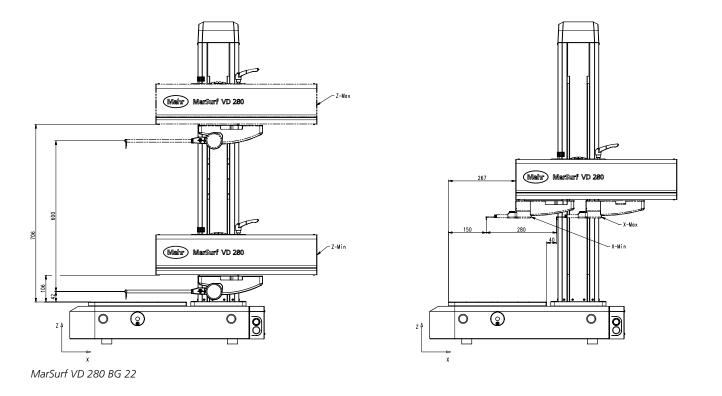
Probe system with digital interface

Technical data

	MarSurf VD 280	MarSurf VD 140		
Traversing length (in X)	up to 280 mm	up to 140 mm		
Positioning speed	0.02 - 200 mm/s (in X)	0.02 - 200 mm/s (in X)		
Measuring speed	up to 10 mm/s	up to 10 mm/s		
Guide deviation	0.35 μm / 60 mm 0.4 μm / 140 mm 0.75 μm / 280 m	0.35 μm / 60 mm 0.4 μm / 140 mm		
Measuring range mm	Probe system BFW 250 500 μ m ($\pm 250~\mu$ m) with 45 mm long probe arm 1500 μ m ($\pm 750~\mu$ m) with 135 mm long probe arm Probe system C 11 70 mm with 350 mm long probe arm max. 100 mm with 490 mm long probe arm	Probe system BFW 250 500 µm (±250 µm) with 45 mm long probe arm 1500 µm (±750 µm) with 135 mm long probe arm Probe system C 11 70 mm with 350 mm long probe arm max. 100 mm with 490 mm long probe arm		

Different machine models

Machine	ID no.	X-axis 140 mm	X-axis 280 mm	Z-axis 350 mm	Z-axis 600 mm	Angle adjust- ment
MarSurf VD 140 BG 12	6269020	Х		Х		Х
MarSurf VD 140 BG 22	6269021	X			X	X
MarSurf VD 280 BG 12	6269022		Х	Х		Х
MarSurf VD 280 BG 22	6269023		X		X	X



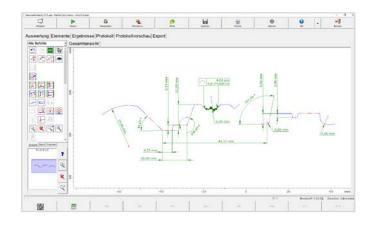
. | | | | | | | | |

MarWin: intelligent software for efficient work

MarWin universal measuring and evaluation software offers the best foundation for profitable work with the new MarSurf instruments. The combination of first-class hardware and intuitive, user-friendly software accelerates and simplifies the job in hand. This improves your flexibility and efficiency – and prepares your quality assurance for the future.

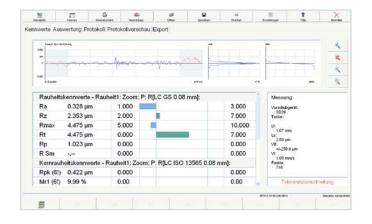
MarWin for contour measurement

MarWin EasyContour is our solution for simple and intuitive contour measurement and evaluation. The measuring assistant will guide you specifically to your measuring data. Many measuring tasks – for example for calculating radii, arc lengths, distances, angles etc. – are already pre-programmed for you. One particular highlight is the patented "tangential elements" function. This helps evaluate the tangential transitions between radii and straight lines easily and independently of the user.



MarWin for roughness measurement

MarWin EasyRoughness is the simple way to perform roughness evaluations in compliance with the standards – for example ISO, JIS, Motif, ASME. Our software wizard will guide you to accurate measuring data step by step. Evaluation algorithms for all of the main roughness parameters are already pre-programmed. If you have additional requirements, you can simply use the "user-defined parameters" option to expand the portfolio of tasks of your measuring station yourself.



2-in-1 solution for contour and roughness

Measure contours on a roughness measuring station – and vice versa. You can do this using various software options. Your measuring station will be transformed into a combi device which can be used to evaluate roughness and contours in one go. Up until now, this has only been possible with much more expensive measuring stations.

Universal work and documentation tool

......

MarWin runs on the Windows® 10 operating system. You can also combine the software with all of the other Mar-Win applications and thus benefit from the advantages of this universal software on all Mahr instruments. Other MarSurf instruments available on the market are also compatible, ensuring data exchange at all levels.

Accessories





MarControl Order no. 6821000

Manual control panel for MarSurf CD, GD and VD

The manual control panel helps you operate the measuring station.

- Variable manual control of axes
- Variable limitation of path speed during the creation and testing of automatic measuring sequences
- Selection of measuring programs using function keys
- Contacting of workpiece
- Start and cancelation of automatic measuring sequences

Equipment table Order no. 6830144

Dimensions: 1710 mm x 870 mm x 740 mm

Max. loading capacity: 250 kg

- Continuous plate
- PC shelf
- Drawer unit on right

Air damping system for base bed Order no. 7003717


Consisting of:

- 4 x FAEBI 75-60 PUN H6 BO
- 1x air pump

Damping system can be operated with a minimum size of 775 mm x 535 mm on any equipment table (250 kg load required). Fully assembled.







Vee-block set AF 25 Order no. 6820001

Consisting of:

- 2x vee-block 120 ° AF25 standard version
- 4x combi lock bolt, shortened, AF25
- 4x lock SW5 AF25, standard lock
- 1x pin wrench 14/17
- 3x retainer column with retainer spring

Delta block set AF 25 Order no. 6820002

Consisting of:

- 4x delta block 120 °, AF25 form 3, natural
- 4x cuboid 25x25x100, AF25, natural anodized
- 8x combi lock bolt, shortened, AF25
- 6x lock bolt AF25
- 12x lock SW5 AF25, standard lock
- 4x socket, Ø12.5, AF25 with collar

• 2x retainer column with thread M6 L=125

Screw jack set Order no. 6820004

Consisting of:

- 4x screw jack with fine pitch thread
- 4x mounting plate 24x1, AF25 M6
- 2x centering tip M24x1, h=50
 3x centering fixture M24x1, Ø32,
- h=53
- 2x magnetic fixture M24x1 without ball joint
- 2x spacer M24x1, Ø32, natural anodized
- 1x molded cap M24x1, for putty compound, natural
- 1x putty compound 100g in plastic box
- 1x pin wrench 14/17 for attachment

Accessories







DK accessory box Order no. 6820020

Accessory box with DK clamping elements consisting of:

- 1x base plate for DK systems SWA 39 (order no.: 6820021)
- 1x quick clamp swivel unit +90/-55° (order no.: 6820022)
- 1x precision three-jaw chuck 50 mm (order no.: 6820023)
- 1x precision vise 5 mm (order no.: 6820024)
- 1x vee-block 120° with variable stop (order no.: 6820028)
- 1x spring compressor with attachment for vee-block (order no.: 6820026)
- 1x quick clamp angle element 45° (order no.: 6820025)

Quick clamp swivel unit +90° / -55° Order no. 6820022


- Stepless swivel
- Swiveled via a worm gear
- Angle adjustment with 2° precision scaling
- Repeatability <0.05°
- Fitted to quick-change adapter SWA
- Hard-coated, aluminum material, worm gear made of steel

An additional base plate (order no.: 682002) and another holder (e.g. order no.: 6820023, 6820024 or 6820025) are required for use.

Precision three-jaw chuck 50 mm Order no. 6820023

- SWA 39
- 2 mm pins
- Reversible clamping jaws

An additional base plate (order no.: 6820021) is required for use.



Precision clamp UZS 15 Order no. 9059081

Maprox centering vise UZS 15, including 2 sets of aluminum standard jaws



Contour standard KN 100 Order no. 6820125

Radii, distances and angles can be tested with micrometric precision.

The master meets the requirements of VDI/VDE Directive 2629 "Accuracy of contour measuring systems"

DAkkS/DKD calibration including calibration certificate Order no. 6980110 Mahr calibration including calibration certificate Order no. 9964316



Contour standard contour B Order no. 6820000


For support plate with 50 mm bore dimension

The calibration master consists of two spheres (Ø 6 mm and Ø 45 mm) for calibrating the probe arm and stylus geometry.

It comes with Mahr calibration certificates for both spheres.







Universal standard holder Order no. 6820010

- Holder for roughness standards (MSS, MRS, MDS, PGN) or holder for contour standard KN 100
- The standard holder comes with the MarSurf GD or MarSurf VD

Surface combi standard MSS-3 Order no. 9047438*

Optical flat, depth adjustment groove and roughness field as per ISO 5436-1, cuboid shape with large measuring surface

- Wt0, RZ0 < 25 nm
- Groove depth Pt 12 μm
- Rz, Rmax 3 μm, Ra 1 μm RSm 145 μm

MSS-3 with DAkkS/DKD calibration Order no.: 6980001 MSS-3 with Mahr calibration


Order no.: 9027782

Calibration master MRS 1.5 Order no. 6820901*

Ground roughness standard, ISO 5435-1, type D1, cuboid shape with ground aperiodic profile, stainless steel

 Approx. parameters: Rmax 1.6 μm, Rz 1.5 μm, Ra 0.3 μm, Rpk 0.2 μm, Rk 0.8 μm, Rvk 0.2 μm, MR1, MR2

MRS 1.5 with DAkkS/DKD calibration Order no.: 6820901DKD MRS 1.5 with Mahr calibration Order no.: 6820901KAL



Calibration master MRS 3 Order no. 6820903*

ISO 5435-1, type D1, cuboid shape with ground aperiodic profile, stainless steel

 Approx. parameters: Rmax 3.5 μm, Rz 3.0 μm, Ra 0.5 μm, Rpk 0.3 μm, Rk 1.5 μm, Rvk 0.8 μm, MR1, MR2

MRS 3 with DAkkS/DKD calibration certificate Order no.: 6820903DKS
MRS 3 with Mahr calibration certificate
Order no.: 6820903KAL



MDS 1 Mahr depth measurement standard Order no. 6820431*

ISO 5435-1, type A1, cuboid shape with three depth adjustment grooves, optical flat range

Approx. parameters:
 Pt 0.2 - 0.4 and 1.0 µm
 Optical flat range Rz0 0.02 µm

MDS 1 with DAkkS/DKD calibration Order no.: 6820431DKS

MDS 1 with Mahr calibration

Order no.: 6820431KAL



MDS 9 Mahr depth measurement standard Order no. 6820430*

ISO 5435-1, type A1, cuboid shape with three depth adjustment grooves, optical flat range

Approx. parameters:
 Pt 1.0 – 4.0 and 9.0 μm
 Optical flat range Rz0 0.02 μm

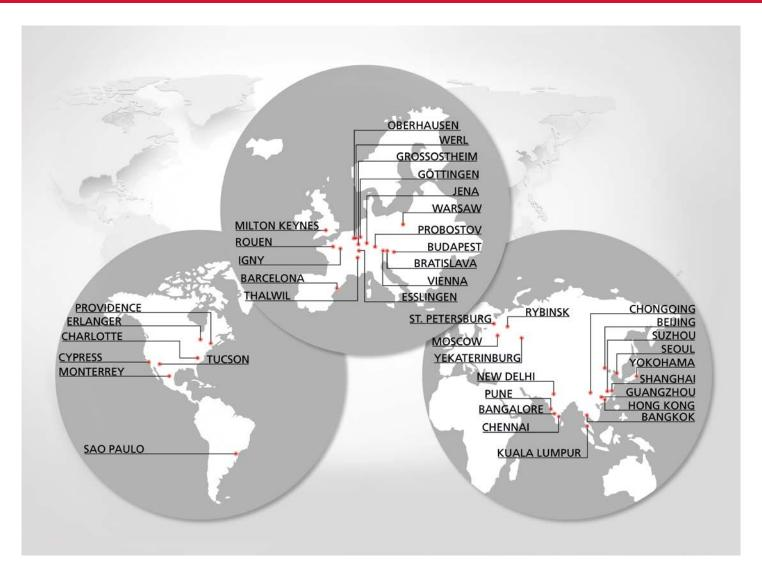
MDS 9 with DAkkS/DKD calibration Order no.: 6820430DKS

MDS 9 with Mahr calibration

Order no.: 6820430KAL



^{*} master without calibration certificate



Partner to production plants worldwide.

Close to our customers.











Mahr GmbH

Carl-Mahr-Straße 1, 37073 Goettingen, Germany Reutlinger Str. 48, 73728 Esslingen, Germany Tel.: +49 551 7073-800, Fax +49 551 7073-888 info@mahr.com, www.mahr.com



© Mahr GmbH

We reserve the right to make changes to our products, especially due to technical improvements and further developments. All illustrations and technical data are therefore without guarantee.



